
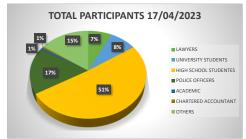
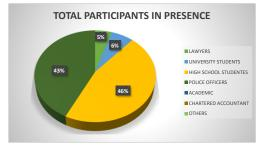
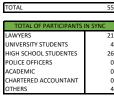
LESSON 20 - 17/04/2023

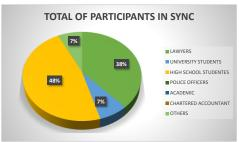





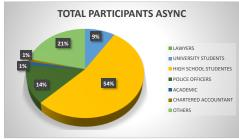
TOTAL	61
TOTAL PARTICIPANTS IN P	RESENCE
LAWYERS	3
UNIVERSITY STUDENTS	4
HIGH SCHOOL STUDENTES	28
POLICE OFFICERS	26
ACADEMIC	C
CHARTERED ACCOUNTANT	C
OTHERS	C





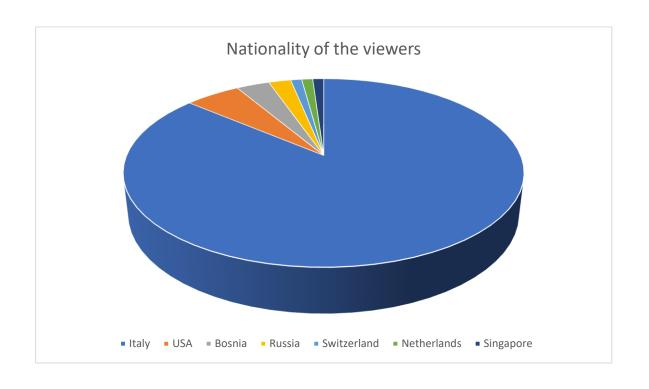






17 April – Website

D	Acquisizione		
Paese	Utenti 🔱	Nuovi utenti	Sessioni
	93 % del totale: 100,00% (93)	55 % del totale: 100,00% (55)	114 % del totale: 100,00% (114)
1. Italy	81 (86,17%)	44 (80,00%)	99 (86,84%)
2. United States	5 (5,32%)	5 (9,09%)	6 (5,26%)
3. Na Bosnia & Herzegovina	3 (3,19%)	3 (5,45%)	3 (2,63%)
4. Russia	2 (2,13%)	1 (1,82%)	3 (2,63%)
5. Switzerland	1 (1,06%)	0 (0,00%)	1 (0,88%)
6. Netherlands	(1,06%)	1 (1,82%)	1 (0,88%)
7. Singapore	1 (1,06%)	1 (1,82%)	1 (0,88%)



17 April – Social Networks

INSTAGRAM				
Reach accounts	Interactions	Total followers		
226 (+62,5%)	21 (+133%)	268 (+0,7%)		

TWITTER			
Impressions	Profile visitors	Engagements	
26	0	1	

LINKEDIN		
Visualizations	Impressions	
119	97	